

SAP Central Business Configuration Overview

March 2024

PUBLIC



Disclaimer

The information in this presentation is confidential and proprietary to SAP and may not be disclosed without the permission of SAP. This presentation is not subject to your license agreement or any other service or subscription agreement with SAP.

SAP has no obligation to pursue any course of business outlined in this document or any related presentation, or to develop or release any functionality mentioned therein. This document, or any related presentation and SAP's strategy and possible future developments, products and or platforms directions and functionality are all subject to change and may be changed by SAP at any time for any reason without notice. The information in this document is not a commitment, promise or legal obligation to deliver any material, code, or functionality. This document is provided without a warranty of any kind, either express or implied, including but not limited to, the implied warranties of merchantability, fitness for a particular purpose, or noninfringement.

This document is for informational purposes and may not be incorporated into a contract. SAP assumes no responsibility for errors or omissions in this document, except if such damages were caused by SAP's willful misconduct or gross negligence.

All forward-looking statements are subject to various risks and uncertainties that could cause actual results to differ materially from expectations. Readers are cautioned not to place undue reliance on these forward-looking statements, which speak only as of their dates, and they should not be relied upon in making purchasing decisions.



SAP Central Business Configuration

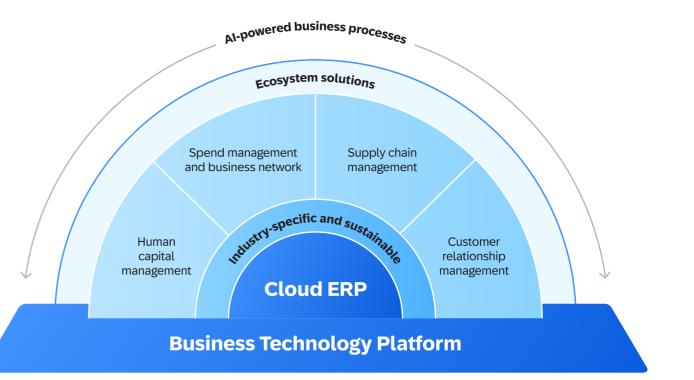
Vision and Business Value

SAP Central Business Configuration is a tool

envisioned to let you configure a business process spanning different SAP cloud solutions from one central place based on your business needs.

Key Benefits

- SAP Central Business Configuration envisioned as central configuration tool for the Intelligent Enterprise, starting with SAP S/4HANA Cloud Public Edition
- Increased business process flexibility and reduced configuration efforts
- Reduced time to value & total cost of ownership thanks to faster implementation
- Flexibility through go-lives in smaller iterative steps



SAP Central Business Configuration

Solution Characteristics

Key Solution Characteristics

- Access a preconfigured, ready-to-run system quickly
- Be **guided** through your implementation via Project Experience
- Adapt preconfiguration content to your company's needs
- Make additions to your project later on (for example, additional solution scope or countries/regions with preconfiguration)
- Extend configuration for areas not equipped with preconfiguration content

Preconfiguration Content Strategy

 SAP Central Business Configuration is built on the foundation of SAP Best Practices preconfiguration content



SAP Central Business Configuration Key Components







Project Experience

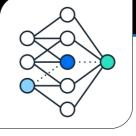
Be guided through your SAP cloud implementations

Scoping

Define your solution scope by selecting countries/regions, languages, business processes, and solution capabilities

Organizational Structure

Set up and maintain your company's organizational structure



Configuration

Tailor business processes to meet your company's requirements

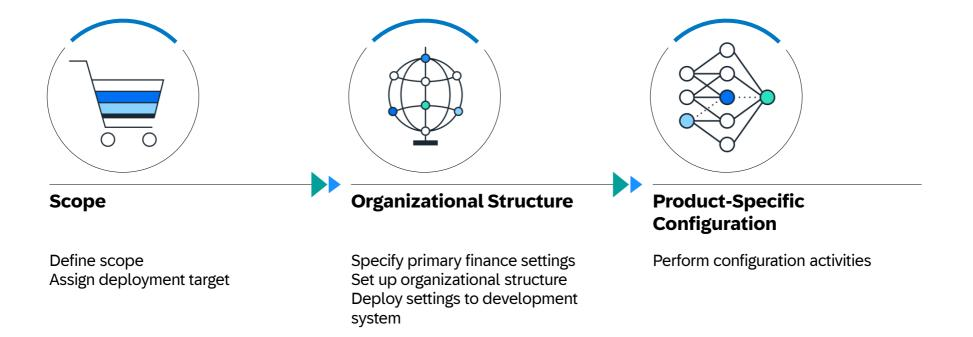


Preconfiguration Content

Fueled by the available SAP Best Practices preconfiguration content

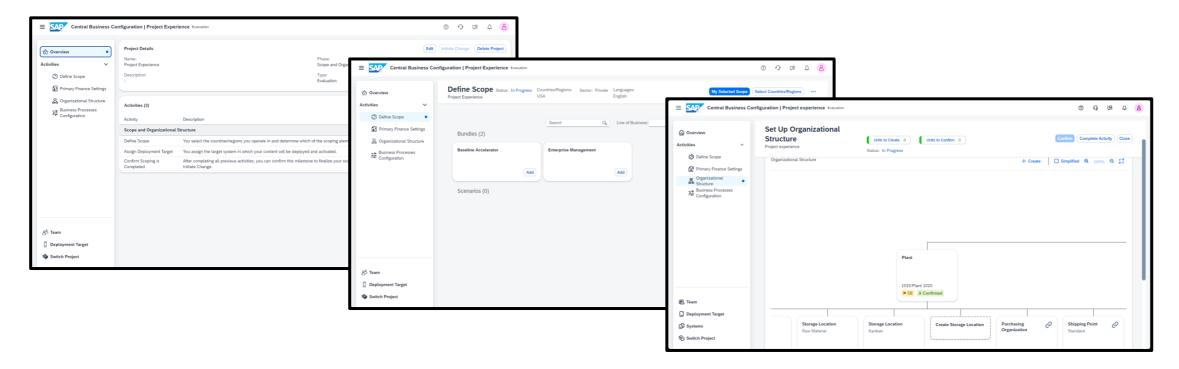
SAP Central Business Configuration Process Overview

SAP Central Business Configuration allows you to **manage** your configurations for SAP S/4HANA Cloud Public Edition implementations and ongoing operations **centrally** via **Project Experience**. You can **initiate change** anytime to make additions to your scope, countries/regions, and organizational structure or make changes to your configuration settings.



Evaluation Project

Explore your business processes before starting the implementation project



- 1. Create an evaluation project and assign it to a suitable system such as the SAP S/4HANA Cloud starter system.
- 2. Explore your business processes with **sample data**.
- 3. Begin the **implementation project** anytime.

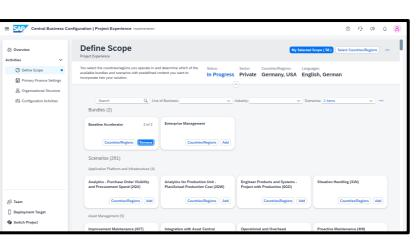
Implementation Project

Manage your initial implementation and ongoing operations

Project Experience

Manage configurations for implementations and ongoing operations centrally and be guided through your project.

erview	Project Details		Edit	State Change	letete Project		
ns 🗸 🗸	Name: Project Experience Description: -	Phase: Scope and Type: Implement	J Organizational Structure				
B. Orgenzational Structure Bit Configuration Activities :	Activities (8)			All	~		
	Activity	Description		Status	Action		
	Scope and Organizational Structure						
	Define Scope	You select the countries/regions you operate in and determine which of the a want to incorporate into your solution.	wailable bundles and scenarios with predefined content y	ou Completed	View		
	Assign Deployment Target	This project activity leads you to a screen in which you can assign the Deployment Target to your Project.			View		
	Confirm Scoping is Completed	Once you have completed all previous project activities, you can confirm this milestone to finalize your scope. The defined scope is being prepared in the system.			Canfirm		
	Specify Primary Finance Settings	Define the default fiscal year variant and group currency for SAP SI4HANA Cloud. Be aware that this is a one-time decision which cannot be changed.			View		
	Set Up Organizational Structure	Model your organizational structure with predefined organizational units and templates before activating any content.			Vens		
	Confirm Scope and Organizational Structure Phase is Completed	Drice you have completed all previous project activities, you can confirm the milestone of the Scope and Organizational Structure phase. The business processes of your SAP Cloud solution are configured based on the definitions you made in the preceding projec activities.			Canfirm		
m	Product-Specific Configuration						
loyment Target	Configure your Activities	This project activity leads you to the "Configuration Activities" screen in which	h you can configure your solutions.	Open	View		
tch Project	Create Master Data Manually	Create your own master data based on master data scripts.		Open			



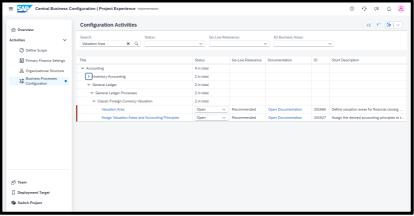
Define Scope

Define the solution scope for your implementations.

Set Up Organizational Structure

Easily create and adapt your company's organizational structure.

Overview Activities Other Scope	Set Up Organiz Structure Project Experience	Units	to Create 0 Units to Confir h Progress	m 30		Confirm	Activity Close
Primary Finance Settings		Search	Q. Organizational Unit	Туре	Country/Reg	\$on	×
聽 Configuration Activities	Organizational Structure	(K Back to Overview)	+ Create	Simplified Q 100%	Q []	Edit Plant ID* 1010 Name (Max 30)* DE Plant Country/Region* DE - Germany Address	×
	ge Location	Purchasing Organization	Shipping Point 2	Shipping Point ©	Sal	Address Country/Region DE Street	More V



Business Processes Configuration

Centrally configure business processes to meet your company's requirements.

Project Experience

Project Experience allows you to **manage** your configurations and ongoing operations for implementations **centrally**.

Key features:

Project guidance and activity management

Central access to further apps (for example, Define Scope or Organizational Structure)

Central access to SAP cloud installations (SAP S/4HANA Cloud first)

User-driven change projects (to enhance scope, countries/regions, languages, organizational structure, or configuration settings)

Central Business C	onfiguration Project Experience	Implementation	ç ç	¢ A				
Overview	Project Details	Edit (Init	iate Change	Delete Projec				
ivities C Define Scope Primary Finance Settings	Name: Project Experience Description: -	Phase: Scope and Organizational Structure Type: Implementation						
品 Organizational Structure ᇬ Configuration Activities	Activities (8)	Z	u	~				
	Activity	Description	Status	Action				
	Scope and Organizational Structure							
	Define Scope	You select the countries/regions you operate in and determine which of the available bundles and scenarios with predefined content you want to incorporate into your solution.	Complete	d View				
	Assign Deployment Target	This project activity leads you to a screen in which you can assign the Deployment Target to your Project.	Complete	d View				
	Confirm Scoping is Completed	Once you have completed all previous project activities, you can confirm this milestone to finalize your scope. The defined scope is being prepared in the system.	-	Confin				
	Specify Primary Finance Settings	Define the default fiscal year variant and group currency for SAP S/4HANA Cloud. Be aware that this is a one-time decision which cannot be changed.	Open	View				
	Set Up Organizational Structure	Model your organizational structure with predefined organizational units and templates before activating any content.	Open	View				
	Confirm Scope and Organizational Structure Phase is Completed	Once you have completed all previous project activities, you can confirm the milestone of the Scope and Organizational Structure phase. The business processes of your SAP Cloud solution are configured based on the definitions you made in the preceding project activities.	Open	Confin				
Team	Product-Specific Configuration							
Deployment Target	Configure your Activities	This project activity leads you to the "Configuration Activities" screen in which you can configure your solutions.	Open	View				
Create Master Data Manually Create your own master data based on master data scripts.				View				

Define Scope

The Define Scope app allows you to **define the solution scope** for your implementations **centrally**.

Key features:

Scoping of SAP cloud solutions (SAP S/4HANA Cloud first)

Scoping of multiple countries/regions at once

Selection of a bundle with predefined scenarios of a certain business focus

Flexible selection of non-standard (optional) and licensedependent scenarios per country/region

E SAP Central Business Co	onfiguration Project Experience Implementation
☆ Overview Activities ~	Define Scope (58) Select Countries/Regions ***
Define Scope	You select the countries/regions you operate in and determine which of the Status: Sector: Countries/Regions: Languages: available bundles and scenarios with predefined content you want to In Directorics Drivesto Commony LICA English Common
Primary Finance Settings	incorporate into your solution.
呂 Organizational Structure	
60 Configuration Activities	Search Q Line of Business: V Industry: V Scenarios: 2 Items V
	Baseline Accelerator 2 of 2 Countries/Regions Remove Countries/Regions Countries/Regions Application Platform and Infrastructure (4) Analytics - Purchase Order Visibility Analytics for Production Unit - Engineer Products and Systems - Situation Handling (31N)
දු ^ත Team	and Procurement Spend (2QU) Plan/Actual Production Cost (2QW) Project with Production (6GD) Countries/Regions Add Countries/Regions Add Countries/Regions Add
Deployment Target Switch Project	Asset Management (5)
	Improvement Maintenance (4VT) Integration with Asset Central Operational and Overhead Proactive Maintenance (4HI)

Organizational Structure Management

The Set Up Organizational Structure app allows you to easily **create** and **adapt** your company's **organizational structure** (org structure).

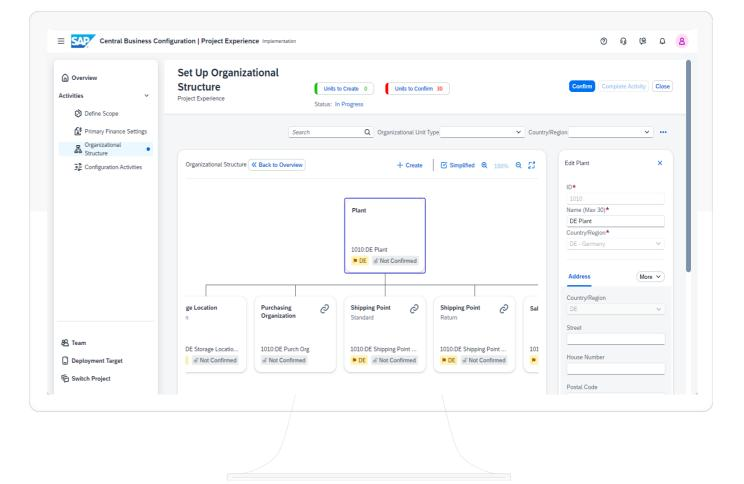
Key features:

Graphic view – graphical, scope-dependent, and guided creation of organizational units

Table view – all org units are listed in a table

Org structure can be set up as draft and reviewed before activation. Deleting and changing units and assignments is possible anytime before confirming them.

Checks in place to make sure all mandatory organizational units and relations based on the selected scope have been created



Product-Specific Configuration

By performing configuration activities, you can centrally **tailor business processes** via SAP Central Business Configuration to meet your company's requirements.

Key features:

Configuration activities take your scope and country selections into account

Flexible ledger setup and assignment of accounting principles

Flexible chart of accounts and renumbering of G/L accounts

ດ Overview	Configuration Activities					↓≣ ↑ ⁻ (⊡ ∨
Activities 🗸	Search: Status:	Go-Live Relevance: All Business Areas:				
Define Scope	Valuation Area X Q	<u> </u>		<u> </u>		<u>~</u>
Primary Finance Settings	Title	Status	Go-Live Relevance	Documentation	ID	Short Description
品 Organizational Structure	✓ Accounting	4 in total				
	>Inventory Accounting	2 in total				
Business Processes Configuration	✓ General Ledger	2 in total				
	✓ General Ledger Processes	2 in total				
	✓ Classic Foreign Currency Valuation	2 in total				
	Valuation Area	Open ~	Recommended	Open Documentation	101666	Define valuation areas for financial closing
	Assign Valuation Areas and Accounting Principles	Open ~	Recommended	Open Documentation	101627	Assign the desired accounting principles to t
දුරී Team						
 Deployment Target Switch Project 						

In-App Help

Embedded help for instant context-sensitive user assistance. Users can open the in-app help by clicking on the question mark icon at the top of the screen.

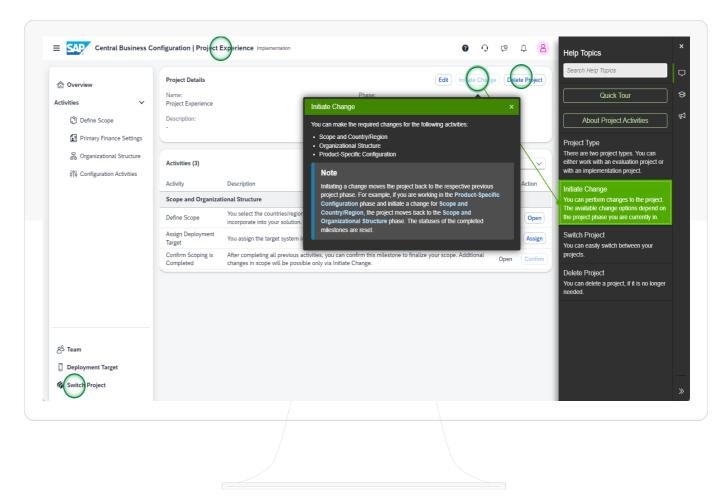
Key features:

On-screen descriptions for quick assistance

Interactive learning tutorials that take you step-by-step through the project activities

What's New information about the latest features and changes

Direct links to relevant sections of the comprehensive documentation on the SAP Help Portal (depending on your current screen)



SAP Cloud ALM & SAP Central Business Configuration

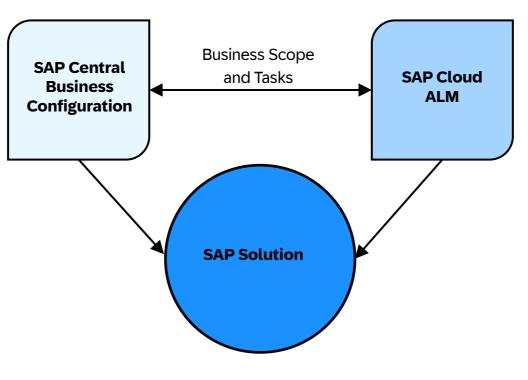
Whereas SAP Central Business Configuration enables you to manage the configurations for your project, SAP Cloud ALM (SAP's cloud-based tool for application lifecycle management) focuses on the broader implementation and operations. For every task concerned with configuration, SAP Cloud ALM will seamlessly guide you to SAP Central Business Configuration. The tasks are synchronized between the two tools.

Configuration of the Intelligent Enterprise

- Central business-driven scoping
- Org structure setup & configuration
- Configuration deployment

References

- Intelligent Enterprise scenarios
- SAP Best Practices process content
- SAP Activate methodology



Implementation and Operations of the Intelligent Enterprise

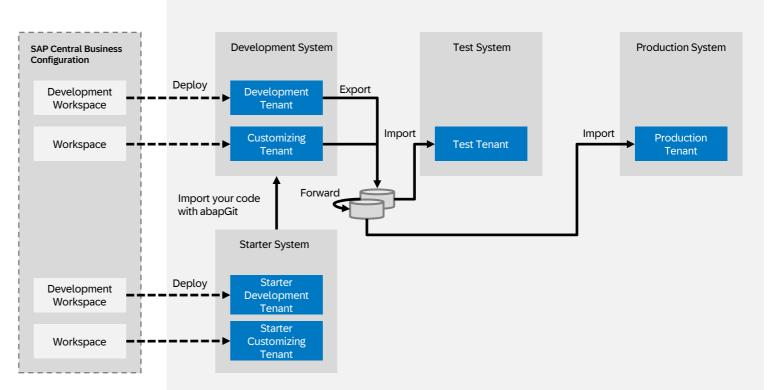
- Processes & requirements
- Implementation tasks
- Manual & automated tests
- Deployment orchestration

Based on

- Intelligent Enterprise scenarios
- SAP Best Practices process content
- SAP Activate methodology

For New Customers Since Sept. 2022

- Besides a starter system, the 3-system landscape consists of a development system, test system, and production system
- Transports to the development system are handled via SAP Central Business Configuration
- Transports from the development system to the test system and to the production system are handled in SAP S/4HANA Cloud



SAP S/4HANA Cloud Public Edition

010101000101101100000

10100100010101001010010010100101001010

101910101010010010010101000010110110010

Additional Resources

SAP Central Business Configuration Product Page

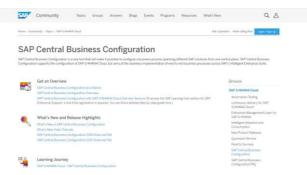
Check out the product page for SAP Central Business Configuration on the SAP Help Portal to find documentation and further learning content:



- User Setup and Access guide
- Project Experience guide
- Security guide
- What's New information
- Tutorial Library with click-through tutorials
- FAQs

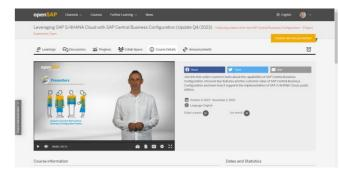
SAP S/4HANA Cloud Community Page

Visit the community page for SAP Central Business Configuration to access additional resources, such as overview slide decks, blogs, and recorded live sessions.



openSAP Course

Take part in the free openSAP course about SAP Central Business Configuration to get a clear overall picture and deep dive into various aspects.



SAP Customer Influence Portal

Any ideas about how to improve our software? SAP customers and partners can submit and vote on improvement requests for SAP Central Business Configuration on the <u>SAP Customer Influence Portal</u> (S-user required). To learn more, you can read this <u>blog</u>.

Thank you.



SAP Central Business Configuration Relevance for SAP Customers and Partners

Customers With CBC¹

SAP S/4HANA Cloud Public Edition customers use the following solutions based on their license contracts:

Prior to 2021	As of January 2021	As of September 2022
Manage Your Solution	SAP Central Business Configuration with SAP S/4HANA Cloud 2-system landscape (2SL)	SAP Central Business Configuration with SAP S/4HANA Cloud 3-system landscape (3SL)

Deviations from that might apply.

Customers Without CBC¹/3SL

- SAP will determine the sequence of SAP S/4HANA Cloud Public Edition customers to be converted from Manage Your Solution to SAP Central Business Configuration and from 2-system landscape (2SL) to 3-system landscape (3SL), as well as when the conversion will take place
- Conversion is planned to be executed by SAP and will not affect the customer's existing configuration
- After the switch, all future configuration changes (for example, activating new business processes, rolling out a new country/region) will take place in SAP Central Business Configuration
- More information regarding conversion will be shared once available and you'll be contacted

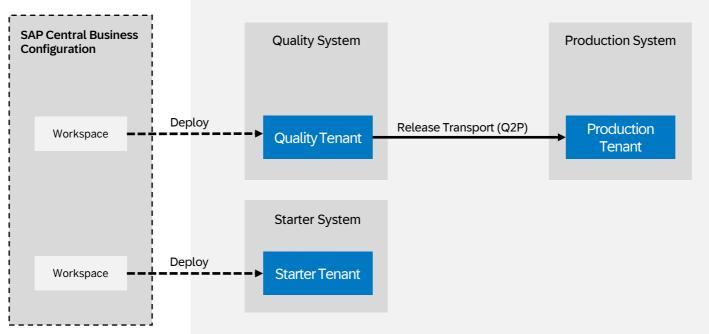
 $^{^1 \}mbox{SAP}$ Central Business Configuration is abbreviated to CBC in this slide deck wherever space does not permit the full name.

For Customer Contracts Prior to Sept. 2022

Besides a starter system, the 2-system landscape consists of a quality system and a production system. Transports from SAP Central Business Configuration to the quality system and from the quality system to the production system are handled via SAP Central Business Configuration.

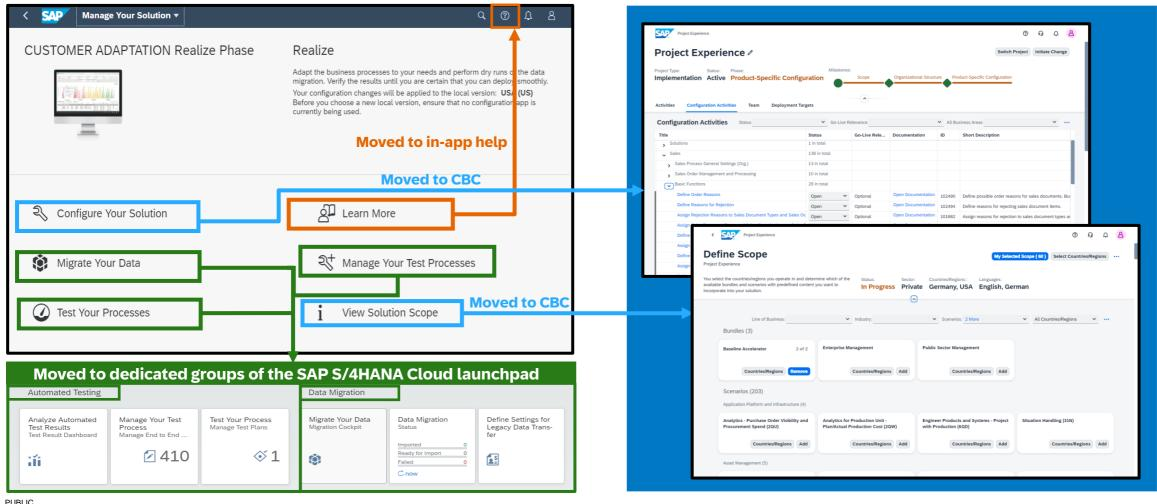
0010101000010110110000

101001000101010010100100101001010



SAP S/4HANA Cloud Public Edition

Manage Your Solution For new customers with contracts as of January 2021, the configurations performed in the Manage Your Solution app via Configure Your Solution are now carried out using SAP Central Business Configuration, whereas the testing and data migration apps can now be accessed from the SAP Fiori launchpad.



Key Benefits of SAP Central Business Configuration 1001000101010010100100101001010

Compared to Manage Your Solution



Configuration Flexibility



- In-app project guidance provided through a sequenced order of activities and milestones
- User-driven change projects that can be initiated without raising an incident
- Capability to scope multiple countries at once, with flexible selection of scenarios
- Guided setup of the organizational structure, including the option to review it before activation, allowing for modification or deletion of organizational units and assignments up until confirmation of the structure
- Built-in support and embedded help for instant user assistance
- Accelerated overall implementation

- Flexible ledger setup, allowing the selection of one or multiple group ledgers
- Self-assignment of accounting principles to ledgers and company codes
- Flexibility offered through Chart of Accounts industry variants and option to renumber G/L accounts
- Support for the public sector for enabled countries